# NEW MEXICO STATE LAND OFFICE ROYALTY MANAGEMENT DIVISION

P O BOX 1148

SANTA FE, NEW MEXICO 87504-1148

505-476-4574

FAX: 505-827-6073

# ADVANCE DEPOSIT PAYMENT/CREDIT GUIDANCE

#### **CONTENTS**

WHAT IS AN ADVANCE ROYALTY DEPOSIT?	2	
IMPORTANT DATES	2	
ROYALTY RETURN SUBMISSION	2	
ADVANCE DEPOSIT RETURN FILING UTILIZING PAPER FORMS	3	
ADVANCE DEPOSIT RETURN FILING UTILIZING WEB FILING	5	
ADVANCE DEPOSIT RETURN FILING UTILIZING CSV	6	
Sample CSV - Paying advance deposit due; 2020 Adjustment Required is greater than \$0.	7	
Sample CSV - Taking advance credit; 2020 Adjustment Required is less than \$0 and royalties due exceed credit amount	8	
Sample CSV - Taking advance credit 2020 Adjustment Required is less than \$0 and royalties due are less than credit amount.		
USING ADVANCE CREDIT (REMITTANCE CREDIT) RETURN FILING UTILIZING PAPER FORM	/IS11	
USING ADVANCE CREDIT (REMITTANCE CREDIT) RETURN FILING UTILIZING WEB FILING	13	
USING ADVANCE CREDIT (REMITTANCE CREDIT) RETURN FILING USING CSV	15	
Sample CSV - Using advance credit in full; royalties due exceed credit amount	16	
Sample CSV - Using partial advance credit; royalties due are less than credit amount	17	
FILING A CLAIM FOR REFUND	18	
COMMISSIONER RULINGS	18	

## WHAT IS AN ADVANCE ROYALTY DEPOSIT?

A deposit that is equal to the royalty reporter's average monthly royalty payment for the period 4/1 - 3/31 each year. Any royalty reporter whose average royalty exceeds \$25,000 monthly must maintain an Advance Royalty Deposit (advance deposit) with the New Mexico State Land Office (SLO) or must submit royalty payments pursuant to the Accelerated Royalty provisions.

The royalty filer must submit an advance royalty payment amount that will remain on deposit with the SLO. If this deposit is held by the SLO, the remitter has until the 25<sup>th</sup> day of the second month following the production month to submit the royalty return and associated payment. The deposit amount must be equal to the reporter's average monthly royalty payment based on the twelve monthly payments submitted through the latest March 31<sup>st</sup>. For example, if a reporter's monthly payment average for the previous twelve months through the latest March 31<sup>st</sup> is \$30,000, the advance deposit would be \$30,000.

The advance deposit amount is recalculated annually and the SLO will send out a Notice of Advance Payment beginning June 1<sup>st</sup> of each year. This notice will include the increase or decrease required based on the remitter payment history for the calculation period. If the amount of the remitter's existing advance deposit is more than the amount required for the current year, the remitter can apply the excess advance deposit to future royalty or request a refund of advance deposit funds. If the amount of the remitter's existing advance deposit is less than the amount required for the current year, the remitter must submit the difference to the SLO by July 25<sup>th</sup>.

### **IMPORTANT DATES**

April 1 – March 31: Calculation period for advance royalty payment June 1: Notice of Advance Payment sent to remitters

July 1-25: Advance payments must be made or credits must be taken in full with the July return,

no later than July 25.

### **ROYALTY RETURN SUBMISSION**

Oil and gas royalty filers have three methods available to submit royalty returns to the New Mexico State Land Office. These three methods are: the submission of paper royalty return forms, electronic filing using the CSV format, and electronic filing using the ONGARD online royalty filing application. Electronic filing of royalty returns requires an internet connection and the use of Microsoft Internet Explorer. In addition, each electronic filer must obtain a user ID and password. We encourage the filing of returns electronically. Electronic returns have the same due dates as paper returns.

Advance deposits must be paid or credits must be taken in full with the July return.

# **Advance Deposit Return Filing Utilizing Paper Forms**

A paper royalty return consists of three forms: OGR-1 Summary Report, OGR-2 Detail Report, and OGR – Remittance Document. For the purposes of this guidance document, we will focus on the OGR-1 Summary Report.

OGR-1 Summary Report – this form summarizes the information contained within the royalty return. In addition, this form is used to report the use of credits, payment of assessments, reporting of advance deposit payment or use of advance deposit credit, and the submission or use of accelerated payments.

Copies of this form and full instructions can be downloaded at this link: <a href="http://www.nmstatelands.org/divisions/oil-gas-and-minerals/royalty-management-forms/">http://www.nmstatelands.org/divisions/oil-gas-and-minerals/royalty-management-forms/</a>

**New Mexico State Land Office** 

## SLO Form OGR-1 Rev. 01/99 **OIL & GAS ROYALTY REMITTANCE REPORT (OGR-1)** Date Submitted (Month/Day/Year): ..... OGRID Number (in box): ..... Final Return ("Y" or "N" in box): ..... 3. Remitted Return ("Y" or "N" in box): ..... Sales month/year Accelerated Royalty Payment: 5. Amount (in box): ..... Total Oil/Gas Royalties: (Total of "State Royalty" column on OGR-2) ......... Total Oil/Gas Interest: (This line is no longer used) ...... Total Assessments Paid: (Attach assessment turnaround documents) ....... Total Royalty and Assessments Reported: ..... 10. Total Regular Credit Taken: (Attach credit turnaround documents) ...... 11. Total Lease Credit Taken: ..... Sales month/year 12. Use Accelerated Royalty: Payment previously submitted: Amount (in box) ... 13. Total Credit Taken: ..... 14. Net Advance Royalty Payment (or credit): See instructions: ..... 15. Total Remittance: .....

Published June 2020 3

(2)\_\_\_\_ ACH credit

(3)\_\_\_\_ ACH debit

(4) Check\*

16. Type of Payment: (Check below)

(1) Fedwire

The following information is entered on the OGR-1 Summary Report.

LIN	E LINE HEADING	ENTER THE FOLLOWING:
1	Date Submitted	The month, day, and year the report is being submitted to the State Land Office.
2	OGRID Number	Your assigned Oil and Gas Reporting IDentification Number.
3		Enter <b>YES</b> if a final report. Enter <b>NO</b> if not a final report.
4		Enter YES if payment is being submitted. Enter NO if no payment is
		due.
5	Accelerated Royalty Payment	Enter the sales period and payment amount for which you are making an accelerated royalty payment. Only complete this line if you are subject to and have received approval to submit accelerated royalty.
6	Total Oil/Gas Royalties	Enter the total amount of royalties that you are reporting on this return.
7	Total Oil/Gas Interest	This line is no longer used. Do not enter an amount on this line.  The New Mexico State Land Office will generate and send an interest assessment for late royalty.
8	Total Assessments Paid	Enter the total of all assessments being paid on the report. Attach each "Assessment Turnaround Document" page of the assessment notice to the report.
9	Total Royalty and Assessments Reported	Enter the sum of lines 6 and 8.
10	Total Regular Credit Taken	Enter the total of all remittance credits being applied to the report.  Do not enter lease credits on this line. Attach each "Credit Turnaround Document" page of the credit notice to the report.
11	. Total Lease Credit Taken	Enter the total of all lease credits applied to OGR-2 detail lines of the report.
12	Use Accelerated Royalty	Enter the sales period and amount of a previously submitted accelerated royalty payment.
13	Total Credit Taken	Enter the sum of lines 10, 11 and 12.
14	Net Advance Royalty Payment (or credit)	Enter the net change you are making to your Advance Payment deposit amount. If you are taking a credit for your deposit based on the Advance Payment Notice sent to you, enter this amount as a (credit).
15		Enter the sum of line 9 minus line 13 and plus line 14 if increasing advance payment or minus line 14 if taking an advance payment credit. This should be the amount of the payment you submit with the report.
16	Type of Payment	Enter a check in the appropriate block to designate payment type.

# **Advance Deposit Return Filing Utilizing Web Filing**

Royalty reporters are strongly encouraged to file electronically. There are two options for electronic reporting, CSV filing and Online Web Filing. Both methods require internet access. The Online Web Filing application is for use by remitters who report less than 50 lines per report. Remitters that report more than 50 lines per report should file their royalty returns electronically using the CSV method.

Once you have successfully logged into the Unified Online Filing site, to file a royalty return using the Online Web Filing application, you will perform the following:

- 1. Click "Select OGRID" from the left-hand menu.
- 2. Select the appropriate OGRID from the drop down list.
- 3. Select "Royalty Online Web Filing" option from the list of activities.
- 4. Click on the "Go" button and you will be directed to the Royalty Online Filing application.

#### **ADVANCED PAYMENT METHODS**

This tab is used to enter a current accelerated royalty payment you are making, a past accelerated royalty payment you are applying to detail on this return and Advance Deposit increases or decreases.



- **1. Accelerated Royalty Payment:** Enter the sales month/year for which you are making an accelerated payment and the amount of the accelerated payment.
- 2. Use Accelerated Royalty: Enter the sales month/year and amount of the previously paid accelerated royalty payment you wish to apply to the royalty details in this return.
- 3. Net Advance Payment Enter the Advance Deposit amount you will be paying with this return. If you have been informed that you have an advance deposit credit, enter the <u>full amount of the credit</u> being taken as a negative.

# **Advance Deposit Return Filing Using CSV**

A CSV (Comma Separated Value) file is a spreadsheet or database document that is saved in the CSV format. The layout consists of fields separated by commas. Remitters to the New Mexico State Land Office most often use Microsoft Excel to create their CSV files, but any program that will save a file in the CSV format is accepted. A CSV file consists of record types and data that correspond to the forms to be filed with the New Mexico State Land Office. The record types for royalty return advance deposits submitted are as follows:

Record type 5 – corresponds to the OGR-1 Royalty Summary report and is required in every royalty CSV file submitted to the New Mexico State Land Office. This record type MUST be the first line in your CSV File.

#### Layout for Record Type 5 – Corresponds with Form OGR-1

This form must be the first record type in your CSV File.

Field Order	Field Name	Field Description	Туре	Max Field Length	Validation
1	REC TYP	Record type	Numeric	1	Must be "5"
2	RET SUB DTE	Return submit date	Numeric	8	Format(CCYYMMDD) cannot be future date
3	OGRID	Oil and Gas Reporting ID Number	Numeric	6	Validate that OGRID is registered as an electronic Filer
4	XMIT CTL NBR	Unique Sequential Number used to identify the file transmission per OGRID and transaction type (Recommend starting with 1)	Numeric	9	Must be greater than the last XMIT CTL NBR used in your previous file transmission if your return was accepted
5	SENDER ID	Login ID for Electronic Filing	Alpha	15	Validate that SENDER ID on CSV file matches the SENDER ID transmitting the return.
6	FINAL RET IND	Final Return or not	Alpha	1	Y ,N or Blank
7	REMIT RET IND	Remit Return Indicator	Alpha	1	Y ,N or Blank
8	ACCEL ROY SALES MMYY	Accelerated Sales month/year for which you are paying	Numeric	4	MMYY format
9	ACCEL ROY PMT	Accelerated Royalty Payment amount	Numeric	7	Cannot be negative - must be 0 or greater
10	TOT ROY RPT	Total Royalty reported	Numeric	7	Can be negative or positive
11	TOT INT RPT	Total Interest reported	Numeric	7	Cannot be negative - must be 0
12	TOT ASSMNT PD AMT	Total Amount paid as Assessments	Numeric	7	Cannot be negative - must be 0 or greater
13	TOT ROY & ASSMNT PD	Total Royalty & Assessments Paid Amount	Numeric	7	Can be negative or positive
14	REG CR AMT	Total Regular Credits Applied	Numeric	7	Cannot be negative - must be 0 or greater
15	LSE CR AMT	Total Lease Credit Amount Applied	Numeric	7	Cannot be negative - must be 0 or greater
16	ACCEL CLAIM SALES MMYY	Report month/year for accelerated payment you are claiming	Numeric	4	MMYY format, can be blank
17	ACCEL CLAIM PMT	Dollar Amount of Payment applied	Numeric	7	Cannot be negative - must be 0 or greater
18	TOT CR TAKEN	Total Credit taken	Numeric	7	Cannot be negative - must be 0 or greater
<mark>19</mark>	TOT ADV PMT	Total Amount of Advance Payment paid or taken as credit	Numeric	7	Can be negative or positive – CORRESPONDS TO COLUMN "S" ON EXCEL SPREADSHEET
20	TOT REMIT AMT	Total Remittance Amount	Numeric	7.2	Can be negative or positive
21	PMT TYP	Type of Payment	Numeric	2	Accepted values are 01 (Fedwire) 02 (ACH Credit) 03(ACH Debit) or 04 (Check)
22	IO CHK	Check from In or Out of NM	Alpha	1	Values are "I" or "O"
23	RET POSTM DTE	Postmark Return	Numeric	8	Overlaid with system timestamp
24	REPORTERS REF	Reporters Use	Alpha	20	Can be blank

# Paying advance deposit due 2020 Adjustment Required is greater than \$0.

I		_		_	_	_								_				-			
- 4	Α	В	С	D	E	F	G		J	K	L		N O	_	Q		S	T	UV	W	X
1	5	20200725	155615	1	FILER ID	N	Υ	0 0	78634	0	150	78784	0 0	0	0	0	10000	88784	1	20200725	Current-Month Reporting -NM
2	4	999999	A0012355	150															_		
3	6	999999	0520	1023900	L0274	01	51	Y 186	0	0	5913	0	0 0	739	0	CSV Return					
4	6	999999	0520	1023943	B11589	01	51	Y 188	0	0	6358	0	0 0	795	0	CSV Return					
5	6	999999	0520	1031623	OG1981	01	51	Y 200	0	0	6724	0	0 0	840	0	CSV Return					
6	6	999999	0520	1031702	E07392	01	51	Y 200	0	0	5977	0	0 0	747	0	CSV Return					
7	6	999999	0520	1031719	OG494	01	51	Y 376	0	0	12669	0	0 0	1584	0	CSV Return					
8	6	999999	0520	1031765	L0188		51		2 0	0	5423	0	0 0	677	0	CSV Return					
9	6	999999	0520	1038998	K0385	01	51	Y 198	3 0	0	6626	0	0 0	828	0	CSV Return					
10	6	999999	0520	1072771	E04958	01	51	Y 383	3 0	0	12699	0	0 0	1588	0	CSV Return					
11	6	999999	0520	1097739	E1130	01	51	Y 164	1 0	0	5121	0	0 0	640	0	CSV Return					
12	6	999999	0520	1113585	E04397	01	51	Y 569	0	0	18549	0	0 0	2319	0	CSV Return					
13	6	999999	0520	1113585	E07668	01	51	Y 1608	3 0	0	52440	0	0 0	6555	0	CSV Return	Г.				
14	6	999999	0520	1113585	OG272	01	51	Y 77	7 0	0	25342	0	0 0	3168	0	CSV Return					
15	6	999999	0520	1113585	OG784	01	51	Y 2104	1 0	0	68618	0	0 0	8577	0	CSV Return					
16	6	999999	0520	1176341	B02656	01	51	Y 1009	0	0	33337	0	0 0	4167	0	CSV Return					
17	6	999999	0520	1176386	VA957	01	51	Y 394	1 0	0	13331	0	0 0	1944	0	CSV Return					
18	6	999999	0520	1176386	V04678	01	51	Y 394	1 0	0	13331	0	0 0	1944	0	CSV Return					
19	6	999999	0520	1186998	A01118	01	51	Y 185	0	0	6291	0	0 0	785	0	CSV Return					
20	6	999999	0520	1188200	OG784	01	51	Y 23	0	0	752	0	0 0	94	0	CSV Return					
21	6	999999	0520	1190519	V04206	01	51	Y 293	0	0	9904	0	0 0	1651	0	CSV Return					
22	6	999999	0520	1190519	V04402	01	51	Y 293	0	0	9904	0	0 0	1651	0	CSV Return					
23	6	999999	0520	1234014	VA1873	01	51	Y 881	2 0	0 2	298728	0	0 0	37341	0	CSV Return					

Example of CSV return	with the following	ng:
OGRID	999999	
Submit Date	07/25/20	
Xmit Ctrl #	1	
Sales Months	May-20	
Product	1 - Oil	
Royalty Due	78634	
Assessments	150	
Advance Payment	10000	
Total Royalty	88784	

# Taking advance deposit credit 2020 Adjustment Required is less than \$0 and royalties due exceed credit amount

(Credits must be taken IN FULL)

4	Α	В	С	D	Е	F	G	н т	J K	L	M NO	Р	Q	R	S	Т	υlv	w	X
1	5	20200725	155615	1	FILER ID		_	0 0	78634 0	150	78784 0 0	0	0	0	-50000	28784	1	20200725	Current-Month Reporting -NM
2	4	999999	A0012355	150										_		-			
3	6	999999	0520	1023900	L0274	01	51	186	0 0	5913	0 0 0	739	0 CS	V Return					
4	6	999999	0520	1023943	B11589	01	51	188	0 0	6358	0 0 0	795	0 CS	V Return					
5	6	999999	0520	1031623	OG1981	01	51	Y 200	0 0	6724	0 0 0	840	0 CS	V Return					
6	6	999999	0520	1031702	E07392	01		Y 200	0 0	5977	0 0 0	747	0 CS	V Return					
7	6	999999	0520	1031719	OG494	01		7 376	0 0	12669	0 0 0	1584	0 CS	V Return					
8	6	999999	0520	1031765	L0188		51	/ 182	0 0	5423	0 0 0	677	0 CS	V Return					
9	6	999999	0520	1038998	K0385	01		198	0 0	6626	0 0 0	828	0 CS	V Return					
10	6	999999	0520	1072771	E04958	01		/ 383	0 0	12699	0 0 0	1588	0 CS	V Return					
11	6	999999	0520	1097739	E1130	01		Y 164	0 0	5121	0 0 0	640	0 CS	V Return					
12	6	999999	0520	1113585	E04397	01		/ 569	0 0	18549	0 0 0	2319	0 CS	V Return					
13	6	999999	0520	1113585	E07668	01	51	1608	0 0	52440	0 0 0	6555	0 CS	V Return					
14	6	999999	0520	1113585	OG272	01		777	0 0	25342	0 0 0	3168	0 CS	V Return					
15	6	999999	0520	1113585	OG784	01	51	Y 2104	0 0	68618	0 0 0	8577	0 CS	V Return					
16	6	999999	0520	1176341	B02656	01		1009	0 0	33337	0 0 0	4167	0 CS	V Return					
17	6	999999	0520	1176386	VA957	01		7 394	0 0	13331	0 0 0	1944	0 CS	V Return					
18	6	999999	0520	1176386	V04678	01	51	Y 394	0 0	13331	0 0 0	1944	0 CS	V Return					
19	6	999999	0520	1186998	A01118		51	. 200	0 0	6291	0 0 0	785	0 CS	V Return					
20	6	999999	0520	1188200	OG784		51	Y 23	0 0	752	0 0 0	94	0 CS	V Return					
21	6	999999	0520	1190519	V04206			Y 293	0 0	9904	0 0 0	1651	0 CS	V Return					
22	6	999999	0520	1190519	V04402	01	51	Y 293	0 0	9904	0 0 0	1651	0 CS	V Return					
23	6	999999	0520	1234014	VA1873	01	51	/ 8812	0 0	298728	0 0 0	37341	0 CS	V Return					

Example of CSV return	n with the f	ollowing:
OGRID	999999	
Submit Date	07/25/20	
Xmit Ctrl #	1	
Sales Months	May-20	
Product	1 - Oil	
Royalty Due	78634	
Assessments	150	
Advance Payment	-50000	
Total Royalty	28784	

# Taking advance deposit credit 2020 Adjustment Required is less than \$0 and royalties due are less than credit amount.

(Credits must be taken IN FULL)

	Α	В	С	D	Е	F	G	н	1 1	K L	M	N (	o i	Р	Q	R	S	Т	ılv	W	Х
4	-					-	_	_					_		-			21216			
	5	20200725	155615	1	FILER ID	N	Υ	0 0	78634	150	78784	U	U	0	0	0	-100000	-21216	μ.	20200725	Current-Month Reporting -NM
2	4	999999	A0012355	150											_				_		
3	6	999999	0520	1023900		01			0			0 (			_	CSV Return			_		
4	6	999999	0520	1023943	B11589	01	51	Y 188	0	0 6358	0	0 (	0	795	0 ;	CSV Return					
5	6	999999	0520	1031623	OG1981	01	51	Y 200	0	0 6724	0	0 (	0	840	0 ¦	CSV Return					
6	6	999999	0520	1031702	E07392	01	51	Y 200	0	0 5977	0	0 (	0	747	0 ¦	CSV Return					
7	6	999999	0520	1031719	OG494	01	51	Y 376	0	0 12669	0	0 (	0 1	584	0	CSV Return					
8	6	999999	0520	1031765	L0188	01	51	Y 182	0	0 5423	0	0 (	0	677	0	CSV Return					
9	6	999999	0520	1038998	K0385	01	51	Y 198	0	0 6626	0	0 (	0	828	0	CSV Return					
10	6	999999	0520	1072771	E04958	01	51	Y 383	0	0 12699	0	0 (	0 1	588	0	CSV Return					
11	6	999999	0520	1097739	E1130	01	51	Y 164	0	0 5121	0	0 (	0	640	0	CSV Return					
12	6	999999	0520	1113585	E04397	01	51	Y 569	0	0 18549	0	0 (	0 2	319	0	CSV Return					
13	6	999999	0520	1113585	E07668	01	51	Y 1608	0	0 52440	0	0 (	0 6	5555	0	CSV Return					
14	6	999999	0520	1113585	OG272	01	51	Y 777	0	0 25342	0	0 (	0 3	168	0 ¦	CSV Return					
15	6	999999	0520	1113585	OG784	01	51	Y 2104	0	0 68618	0	0 (	0 8	3577	0	CSV Return					
16	6	999999	0520	1176341	B02656	01	51	Y 1009	0	0 33337	0	0 (	0 4	167	0	CSV Return					
17	6	999999	0520	1176386	VA957	01	51	Y 394	0	0 13331	0	0 (	0 1	944	0	CSV Return					
18	6	999999	0520	1176386	V04678	01	51	Y 394	0	0 13331	0	0 (	0 1	944	0	CSV Return					
19	6	999999	0520	1186998	A01118	01	51	Y 185	0	0 6291	0	0 (	0	785	0	CSV Return					
20	6	999999	0520	1188200	OG784	01	51	Y 23	0	0 752	0	0 (	0	94	0	CSV Return					
21	6	999999	0520	1190519	V04206	01	51	Y 293	0	0 9904	0	0 (	0 1	651	0	CSV Return					
22	6	999999	0520	1190519	V04402	01	51	Y 293	0	0 9904	0	0 (	0 1	651	0	CSV Return					
23	6	999999	0520	1234014	VA1873	01	51	Y 8812	0	0 298728	0	0 (	0 37	341	0	CSV Return					

26	Example of CSV return with the fol	llowing:
27	OGRID 999999	
28	Submit Date 07/25/20	
29	Xmit Ctrl # 1	
30	Sales Months May-20	
31		
32	Product 1 - Oil	
33		
34	Royalty Due 78634	
35	Assessments 150	
36	Advance Payment -100000	
37	Total Royalty -21216	
38		

# USING ADVANCE CREDIT (REMITTANCE CREDIT) ON FUTURE ROYALTY RETURNS

As a result of submitting your July filing with the full credit amount on your return, and if it is greater than your royalties due, a remittance credit will be issued and will be available for use on all future returns until the credit balance is used. Reporting this way will allow both the remitter and SLO to track the balance of the credit amount.

# Using Advance Credit (Remittance Credit) Return Filing Utilizing Paper Forms

A paper royalty return consists of three forms: OGR-1 Summary Report, OGR-2 Detail Report, and OGR – Remittance Document. For the purposes of this guidance document, we will focus on the OGR-1 Summary Report.

OGR-1 Summary Report – this form summarizes the information contained within the royalty return. In addition, this form is used to report the use of credits, payment of assessments, reporting of advance deposit payment or use of advance deposit credit, and the submission or use of accelerated payments.

**New Mexico State Land Office** 

Rev. 01/99

# 

16. Type of Payment: (Check below)

SLO Form OGR-1

The following information is entered on the OGR-1 Summary Report.

LINE	LINE HEADING	ENTER THE FOLLOWING:
1	Date Submitted	The month, day, and year the report is being submitted to the State Land Office.
2	OGRID Number	Your assigned Oil and Gas Reporting IDentification Number.
3	Final Return	Enter <b>YES</b> if a final report. Enter <b>NO</b> if not a final report.
4	Remitted Return	Enter YES if payment is being submitted. Enter NO if no payment is due.
5	Accelerated Royalty Payment	Enter the sales period and payment amount for which you are making an accelerated royalty payment. Only complete this line if you are subject to and have received approval to submit accelerated royalty.
6	Total Oil/Gas Royalties	Enter the total amount of royalties that you are reporting on this return.
7	Total Oil/Gas Interest	This line is no longer used. Do not enter an amount on this line. The New Mexico State Land Office will generate and send an interest assessment for late royalty.
8	Total Assessments Paid	Enter the total of all assessments being paid on the report. Attach each "Assessment Turnaround Document" page of the assessment notice to the report.
9	Total Royalty and Assessments Reported	Enter the sum of lines 6 and 8.
10	Total Regular Credit Taken	Enter the total of all remittance credits being applied to the report.  Do not enter lease credits on this line. Attach each "Credit Turnaround Document" page of the credit notice to the report.
11	Total Lease Credit Taken	Enter the total of all lease credits applied to OGR-2 detail lines of the report.
12	Use Accelerated Royalty	Enter the sales period and amount of a previously submitted accelerated royalty payment.
13	Total Credit Taken	Enter the sum of lines 10, 11 and 12.
14	Net Advance Royalty Payment (or credit)	Enter the net change you are making to your Advance Payment deposit amount. If you are taking a credit for your deposit based on the Advance Payment Notice sent to you, enter this amount as a (credit).
15	Total Remittance	Enter the sum of line 9 minus line 13 and plus line 14 if increasing advance payment or minus line 14 if taking an advance payment credit. This should be the amount of the payment you submit with the report.
16	Type of Payment	Enter a check in the appropriate block to designate payment type.

# Using Advance Credit (Remittance Credit) Return Filing Utilizing Web Filing

Royalty reporters are strongly encouraged to file electronically. There are two options for electronic reporting, CSV filing and Online Web Filing. Both methods require internet access. The Online Web Filing application is for use by remitters who report less than 50 lines per report. Remitters that report more than 50 lines per report should file their royalty returns electronically using the CSV method.

Once you have successfully logged into the Unified Online Filing site, to file a royalty return using the Online Web Filing application, you will perform the following:

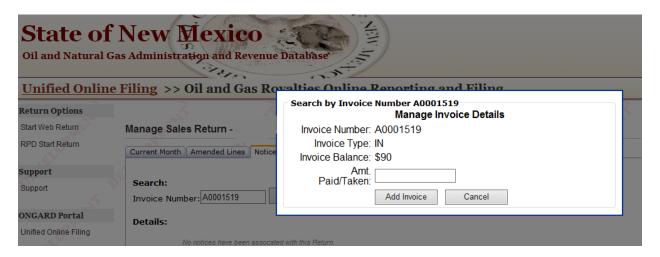
- 1. Click "Select OGRID" from the left-hand menu.
- 2. Select the appropriate OGRID from the drop down list.
- 3. Select "Royalty Online Web Filing" option from the list of activities.
- 4. Click on the "Go" button and you will be directed to the Royalty Online Filing application.

#### **NOTICES**

This tab is where you will enter any assessments you are paying or credits you are applying on the royalty return. To add a new notice, search for the notice by the invoice number. If you want to update or delete a notice use the "Edit" link or "Delete" link on the appropriate notice line in the details section.



**1. Invoice Number:** Enter the notice number that you are reporting on the return and click "Go". The system will retrieve the notice detail information.



- **2. Amt. Paid/Taken:** Enter the amount being paid on the assessment or the amount being applied from the credit.
- 3. Click the "Add Invoice" button to save the information.

# **Using Advance Credit (Remittance Credit) Return Filing Using CSV**

A CSV (Comma Separated Value) file is a spreadsheet or database document that is saved in the CSV format. The layout consists of fields separated by commas. Remitters to the New Mexico State Land Office most often use Microsoft Excel to create their CSV files, but any program that will save a file in the CSV format is accepted. A CSV file consists of record types and data that correspond to the forms to be filed with the New Mexico State Land Office. The record types for royalty return advance deposit submitted are as follows:

Record type 5 – corresponds to the OGR-1 Royalty Summary report and is required in every royalty CSV file submitted to the New Mexico State Land Office. This record type MUST be the first line in your CSV File.

#### Layout for Record Type 5 – Corresponds with Form OGR-1

This form must be the first record type in your CSV File.

Field Order	Field Name	Field Description	Туре	Max Field Length	Validation
1	REC TYP	Record type	Numeric	1	Must be "5"
2	RET SUB DTE	Return submit date	Numeric	8	Format(CCYYMMDD) cannot be future date
3	OGRID	Oil and Gas Reporting ID Number	Numeric	6	Validate that OGRID is registered as an electronic Filer
4	XMIT CTL NBR	Unique Sequential Number used to identify the file transmission per OGRID and transaction type (Recommend starting with 1)	Numeric	9	Must be greater than the last XMIT CTL NBR used in your previous file transmission if your return was accepted
5	SENDER ID	Login ID for Electronic Filing	Alpha	15	Validate that SENDER ID on CSV file matches the SENDER ID transmitting the return.
6	FINAL RET IND	Final Return or not	Alpha	1	Y ,N or Blank
7	REMIT RET IND	Remit Return Indicator	Alpha	1	Y ,N or Blank
8	ACCEL ROY SALES MMYY	Accelerated Sales month/year for which you are paying	Numeric	4	MMYY format
9	ACCEL ROY PMT	Accelerated Royalty Payment amount	Numeric	7	Cannot be negative - must be 0 or greater
10	TOT ROY RPT	Total Royalty reported	Numeric	7	Can be negative or positive
11	TOT INT RPT	Total Interest reported	Numeric	7	Cannot be negative - must be 0
12	TOT ASSMNT PD AMT	Total Amount paid as Assessments	Numeric	7	Cannot be negative - must be 0 or greater
13	TOT ROY & ASSMNT PD	Total Royalty & Assessments Paid Amount	Numeric	7	Can be negative or positive
14	REG CR AMT	Total Regular Credits Applied	Numeric	7	Cannot be negative - must be 0 or greater
15	LSE CR AIVIT	Total Lease Credit Amount Applied	Numeric	/	Cannot be negative - must be 0 or greater
16	ACCEL CLAIM SALES MMYY	Report month/year for accelerated payment you are claiming	Numeric	4	MMYY format, can be blank
17	ACCEL CLAIM PMT	Dollar Amount of Payment applied	Numeric	7	Cannot be negative - must be 0 or greater
18	TOT CR TAKEN	Total Credit taken	Numeric	7	Cannot be negative - must be 0 or greater
19	TOT ADV PMT	Total Amount of Advance Payment paid or taken as credit	Numeric	7	Can be negative or positive – CORRESPONDS TO COLUMN "S" ON EXCEL SPREADSHEET
20	TOT REMIT AMT	Total Remittance Amount	Numeric	7.2	Can be negative or positive
21	PMT TYP	Type of Payment	Numeric	2	Accepted values are 01 (Fedwire) 02 (ACH Credit) 03(ACH Debit) or 04 (Check)
22	IO CHK	Check from In or Out of NM	Alpha	1	Values are "I" or "O"
23	RET POSTM DTE	Postmark Return	Numeric	8	Overlaid with system timestamp

Record type 4 – This record type is used to report notices that are to be paid in the case of assessments or the amount to be applied to the return from credit notices. This record type is only required if you are reporting royalty notices.

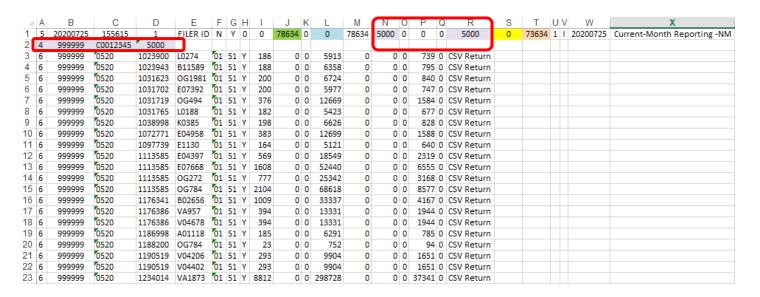
### Layout for Record Type 4 - Reporting of Assessments Paid or Credits Applied

### If applicable, this Record Type must follow Record Type 5.

Form:	185 Record Type 4 O	GR2 Invoice Record			
Field Order	Field Name	Field Description	Туре	Max Field Length	Validation
1	REC TYP	Record type	Numeric	1	Must be "4"
2	OGRID	Oil and Gas Reporting Identification Number	Numeric	6	Must be same as OGR1
3	INVOICE NUM	Royalty Assessment or Credit Invoice Number	Alpha	8	Invoice number must be 8 digits with "A" being the first digit for assessments and "C" being the first digit for credits. This number can be found on the notice
4	AMT APPLIED/PAID	Amount Paid for the reported assessment or applied for the reported credit.	Numeric	9	Cannot be negative – must be 0 or greater.

### Using advance deposit credit in full; royalties due exceed credit amount.

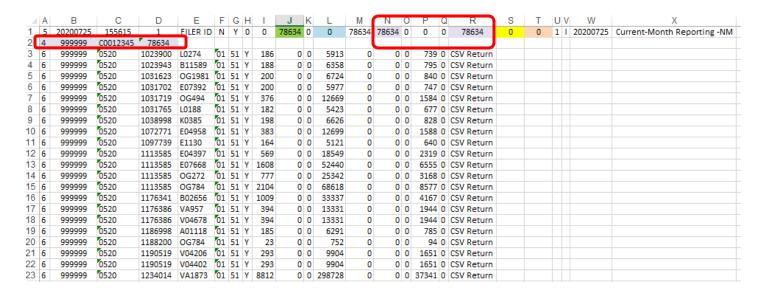
(Do not enter credit amounts as negatives)



26	Example of CSV return	Example of CSV return with the following:		
27	OGRID	999999		
28	Submit Date	07/25/20		
29	Xmit Ctrl #	1		
30	Sales Months	May-20		
31				
32	Product	1 - Oil		
33				
33 34	Royalty Due	78634		
	Royalty Due Assessments	78634 0		
34				
34 35	Assessments	0		
34 35 36	Assessments Credits	0 5000		

### Using partial advance credit; royalties due are less than credit amount.

(Do not enter credit amounts as negatives)



26	Example of CSV return with the following:		
27	OGRID	999999	
28	Submit Date	07/25/20	
29	Xmit Ctrl #	1	
30	Sales Months	May-20	
31			
32	Product	1 - Oil	
33			
34	Royalty Due	78634	
35	Assessments	0	
36	Credits	78634	
37	Advance Payment	0	
38	Total Royalty	0	

## FILING A CLAIM FOR REFUND

Please contact the Audit & Compliance Manager regarding refunds of advance deposit funds.

Jeri Birge
Compliance Manager
Royalty Management Division
505.827.6634
New Mexico State Land Office
310 Old Santa Fe Trail
P.O. Box 1148
Santa Fe, NM 87504-114
jbirge@slo.state.nm.us

# **COMMISSIONER RULINGS**

The Commissioner of Public Lands is empowered by statute to issue rulings necessary for the implementation or enforcement of any laws applicable to the oil and gas royalty program.